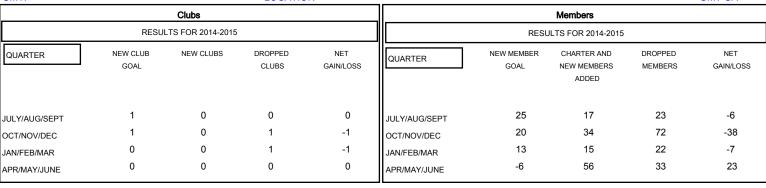


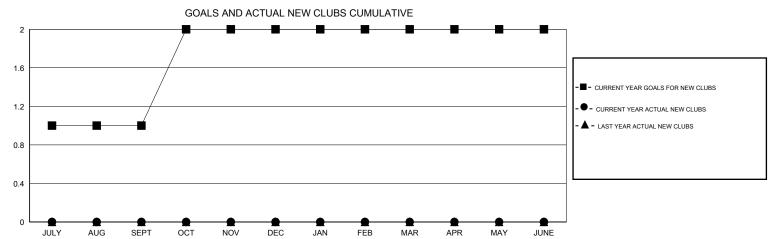
MONTHLY MEMBERSHIP PROGRESS REPORT

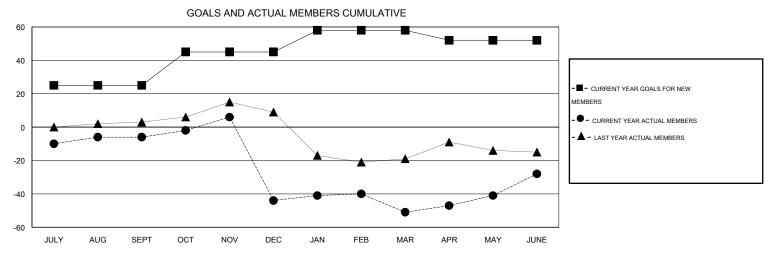
District 11 D1

Results as of: 6/30/2015

GMT: THOMAS MATNEY LOCATION MICHIGAN GMT CA 1







DROPPED CLUBS: 2		24 CLUBS OF 40 ADDED 1 OR MORE NEW MEMBERS	GENDER DISTRIBUTION MALE 938 (72.83%)		
DROPPED MEMBERS			FEMALE	350 (27.17%)	
DECEASED	24	CHOK HERE FOR HEALTH			
CLUB CANCELLED	1	CLICK HERE FOR HEALTH ASSESSMENT DATA	FAMILY UNIT MEMBERS		281
OTHER	125		HEAD OF HOUSEHOLD		138
TOTAL	150		NON-HEAD OF HOUSEHOLD		143